12.1-12.2 Congruence Properties and Constructions

<u>Congruent</u>-- two shapes are congruent if every corresponding measurable quantity for each of them is the same. (Notation: ≅)

<u>Similar</u>--two shapes are similar if they are the exact same shape, but they are scaled versions of each other. (Notation: ~)

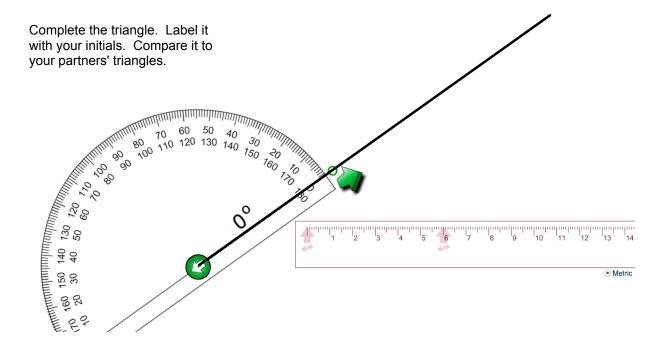
Example: (Triangles)

① Draw a segment of length 6 cm on your paper.

Do not make it horizontal or vertical.

At one end, draw a 40° angle.

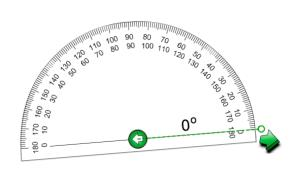
At the other end draw a 70° angle.






Draw a 120° angle on your paper.

Make one side of the angle 6 cm and the other 8 cm. Complete the triangle.

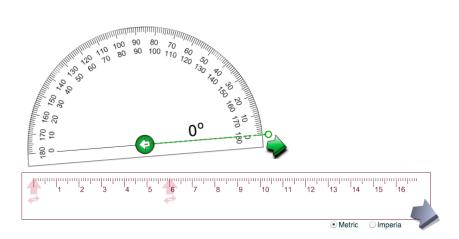




3

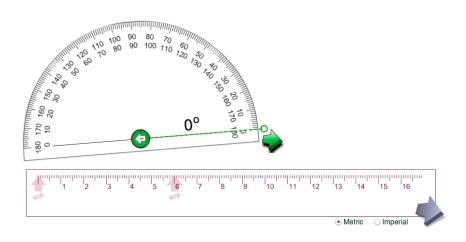
Draw a triangle with these parts - in order

Side 8 cm. Angle 50° Next angle (not on the 8cm. segment) 70°




4 Draw this one:

Angle = 40° Side = 8 cm Side = 6cm The angle is NOT between the two sides.



Draw a triangle with these three sides: 3 cm 5 cm 6 cm

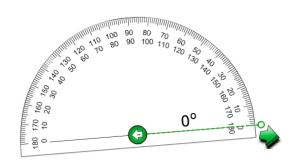


6



Draw one with these three angles:

50°, 30°, 100°



Congruence Theorems:
SSS
SAS
ASA
AAS
SSA
(Note: Page 727 table in book is really useful.)

Prove that opposite sides and angles of a parallelogram are congruent.